

Lets get ready for Exams!

ЖМуSQA

Home Terms and Conditions Contact Us FAQ



MySQA is your direct link with SQA. It lets you view your qualification information, check the personal details we hold for you and if you're sitting exams you can get your results sent by email and text message.

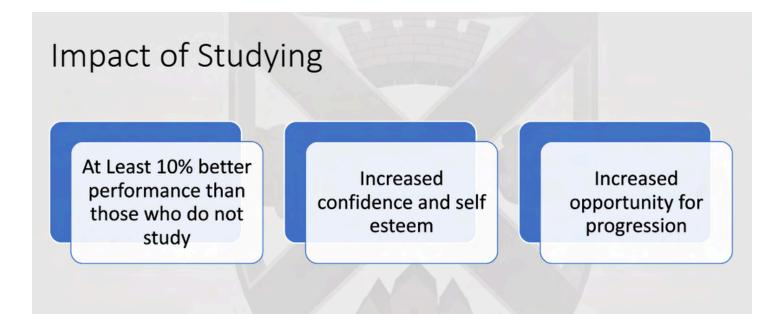
Step 1 - Sign Up	Step 2 - Activate	Step 3 - Login
You will need your SCN (Scottish Candidate Number) to do this. It's available from your centre if you don't already know it. Sign up Learn more	You will need: - The activation code we sent you - Your SCN Activate account Forgot activation code?	Username Password Forgot Username? Forgot Password? LOgin
MyCertificate We will send your certificate by post. Please check that we hold the correct details for you.	MyNews Replacement Ce To order a replace https://www.sqa.ce	ment certificate, please visit this link:

Sign up via Link: https://www.mysqa.org.uk/cs8/content/secure/my_homepage.jsp

Exam Timetable 2024/25: https://www.sqa.org.uk/sqa/files_ccc/nq-2025-exam-timetable.pdf



<u>Study Skills</u>



<u>Hints and Tips:</u> Highlight key phrases on continuous prose

What causes climate change?

1. Burning fossil fuels

Over the past **150 years**, **industrialised countries** have been burning large amounts of **fossil fuels** such as **oil** and **gas**. The gases released into the **atmosphere** during this process act like an **invisible 'blanket'**, trapping heat from the sun and warming the **Earth.** This is known as the **"Greenhouse Effect"**.

2. Farming

Believe it or not, cows' eating habits contribute towards climate change. Just like us, when cows eat, **methane** – a type of **greenhouse gas** – builds up in their digestive system and is released in the form of... a *burp*! This might sound funny, but when you imagine that there are almost **1.5 billion** cows releasing all that gas into the atmosphere, it sure adds up!

Crunching that info – breaking down the knowledge

Flashcards

- Create an initial set of flashcards
- Make bullet points
- Use as few words as possible.

Mind maps

- Look for themes in your flashcards.
- Put each theme on a branch of the mind map.
- Re-do the mind map as many times as you need and use colour.

Quiz

 Get someone to quiz you using either flashcards or your mind map.

Applying the knowledge

Flashcards

 Use as a reference point for quotes, key facts, dates.

Mindmaps

 Use your themes to build your paragraphs/essays

Structure

 Use the structure taught by teachers but flashcards and mindmaps to get your content.

Practise!!!

Exam Style Questions

- Revision questions
- Past Papers
- Go topic by topic first then attempt full papers.

Exam Technique

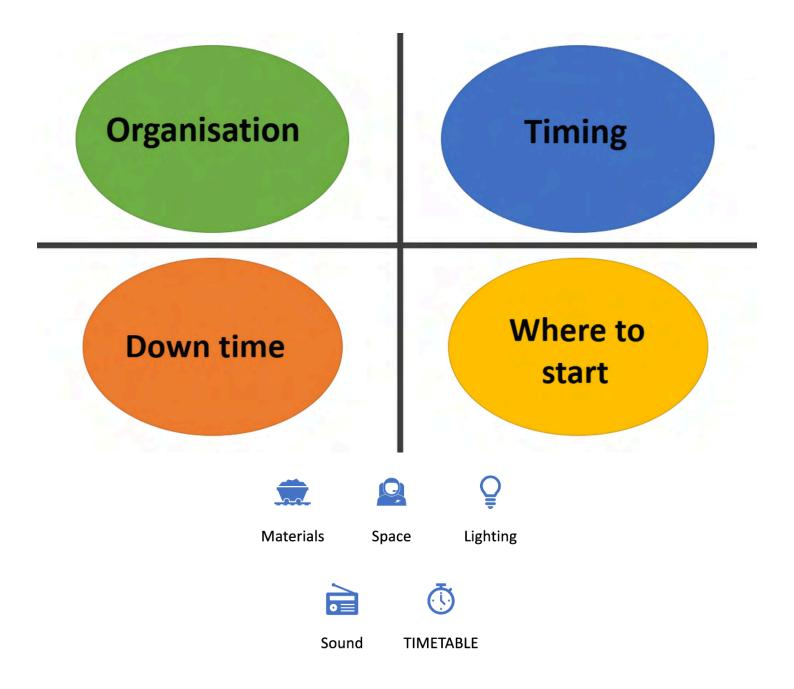
- Scan full paper before starting.
- Identify the questions you are confident with and get cracking with these. BUILD CONFIDENCE
- Go back to the tricker parts and complete as much as you can.
- Clearly label questions for the marker.

SQA Past Papers: <u>https://www.sqa.org.uk/pastpapers/findpastpaper.htm</u>

Choose a GROWTH MINDSET and with enough hard work, time & the right method you can improve on absolutely anything. Your potential is unknown!

YOUR MIND IS A GARDEN, YOUR THOUGHTS ARE THE SEEDS. YOU CAN GROW FLOWERS OR YOU CAN GROW WEEDS. OLIVE-IT-LEARN

<u>Revision Planning</u>





- Score topics and areas within topics
- Start with the hardest bits to give yourself more time to get help.
- Make notes about successes and what you still need to work on.

- Now!!!
- Time of day
- Other

commitments

Down time

- Subject breakdown
- Topic lists and assessment feedback

Example Study Planner:

	Monday	Tuesday	Wednesday	Thursday	Friday	Saturday	Sunday
AM	SCHOOL	SCHOOL	SCHOOL	SCHOOL	SCHOOL	Football 9.00- 11.30	Lie-in 11.00-11.45 History Causes of WW1 12.00-12.45 Biology – Plant cells
РМ	SCHOOL <mark>Maths Supp</mark> Study 3.40-4.40	SCHOOL 4.00-4.30 Biology homework 4.30 – 5.15 English poems – theme	SCHOOL 3.00 – go to ran's	SCHOOL 4.00-4.30 Chemistry h/w 4.30-5.15 English Essay	SCHOOL	1.00-1.45 English Essay 2.00-2.45 Chemistry Molar Equations	Playstation
EVENING	6.00-6.45 Graphics Folio 7.00-7.45 PE Factors affecting performance – work on social factors		Biology Support Class 6.00-7.30 Maths h/w for Thursday	6.00-9.00 Training	Out with friends	Cinema	6.30 – 7.00 Maths homework for Tuesday. 7.15 – 7.45 Put English essay into Google translate
Notes			Maths quadratic formula is ok. Need to work on Plant Cells.	Got all quadratic formula right!			Essay reads ok. Couldn't get 2 maths questions to factorise.
Study HW	2 ½ hours	¾ hour ½ hour	1 ½ hours ½ hour	¾ hour ½ hour		1 ½ hours	1 3/4 hours ½ hour

Blank Study Planner: <u>https://www.twinkl.co.uk/resource/study-plan-template-za-lo-</u> <u>1713274641</u>

Link to School Supported Study offer:

https://www.glenifferhigh.renfrewshire.sch.uk/learning-in-gleniffer/sqa/supported-studytimetable/

Link to online E-sgoil Supported Study offer: <u>https://www.e-sgoil.com/</u>



Even more support on offer:

Easter School Timetable:


<u>https://www.glenifferhigh.renfrewshire.sch.uk/learning-in-gleniffer/sqa/easter-school-</u> <u>timetable/</u>

SIGN UP FOR EASTER SCHOOL: https://forms.office.com/e/9Za65fb8Ms

Masterclass timetable:

https://www.glenifferhigh.renfrewshire.sch.uk/learning-in-gleniffer/sqa/exam-masterclasstimetable/





UNDERSTAND

Take the time to think about what you're trying to grasp. How does it relate to you? Are you listening in class? If you don't get it yet, then ask for help.

CONDENSE

It's not possible to remember everything. Make it smaller and more manageable with **coloured** notes, mind maps or post it notes to organise key points.

MEMORISE

Rather than just rereading your notes, make things more memorable by using your imagination with funny stories, rhymes or songs that help you relate to the topic.

REVIEW

Break the forgetting curve! Make time to come back and review after a day, then a week and a month to help it stick in your long term memory. Test yourself or ask someone to test you, don't let all your hard work drain away.

Activity: Circle the methods below that you already use. Then for each of the 4 steps in the table, write down a couple of new strategies you might try.

Make up an acronym Turn up to class Create a mind map Make it smaller Use coloured pens Make it personal Make up a song Make flash cards Teach others Google it Use post it notes Redraw my mind map Think it through Make up a story

Revision classes Do a past paper question Ask questions in class Repeat your mnemonics Ask my friend to test me Use your flash cards Ask my teacher for help

Understand	Condense	Memorise	Review	